THE ART FROM **RUBINHOME**



SALT RANGOLI

ABOUT

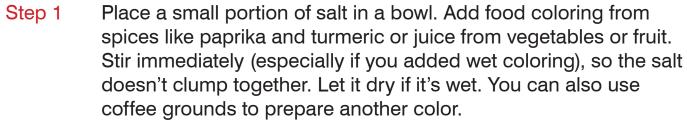
Rangoli is an art form originating from the Indian subcontinent. It is traditionally made with colored sand and rice. In this Art from Home activity, you can use salt from your home instead of the traditional materials. Rangolis represents strength and luck. We hope your own rangolis bring joy to you and the people you love.

MATERIALS

- 1. Salt
- 2. Food dye/natural food dye (e.g., turmeric, strawberries, paprika)
- 3. Coffee grounds (optional)
- 4. Cardboard
- 5. Glue
- 6. Marker or pens
- 7. Scissors

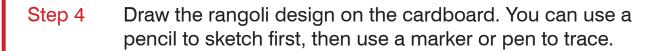


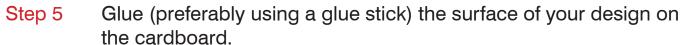
INSTRUCTIONS

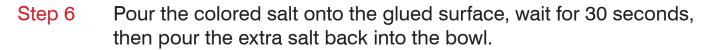


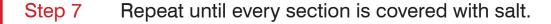


- Cut the cardboard into your desired size and shape. It can be Step 2 small or big!
- Look for inspiration for your rangoli design on the Rubin website, Step 3 or create a design of your own!









Let it dry. Now you have your own salt rangoli! Step 8







